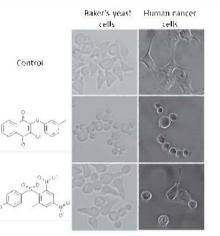
# **Genetic Engineering in Yeast and Human Cells**

ur laboratory is unique in the world because we are studying both baker's yeast and human cells in the same way. Yeast is well known as a microorganism for bread making, alcohol fermentation, and recombinant protein production. It is also known as a model eukaryotic organism for molecular biological studies, allowing advanced genetic analyses for human genes. Equally, human culture cells isolated from cancer tissues are useful for medical research and also industrial protein production. Our research aims to develop simple gene manipulation methods in yeast and human cells. The various target genes include disease genes, hormones, enzymes, therapeutic peptides, and synthetic genes. Genetic engineering can create gene-manipulated yeast cells useful for understanding the cause of human diseases and for producing therapeutic proteins. Similarly, gene-manipulated human cells are used for industrial protein production and medical research. For the sake of advanced analysis, we made it possible to analyze genes in yeast cells and also in human cells. Genetic engineering methods that allow for freely transferring desired genes between yeast and human cells developed in our lab can solve clinical and social problems in human life.



Screening of drugs by genetically-engineered yeast and mammalian cells

#### About Researcher




AKADA Rinji, Ph.D.

Ph.D., 1988, Hiroshima University

WEB >> http://genetic.eng.yamaguchi-u.ac.jp/

# **Unlocking New Crystal Growth Science and Engineering**

ecause many materials around us are crystals, it is crucial to control the production of crystalline materials, which involves growing crystals with few defects, large crystals, and crystals with desired shapes. However, since the formation mechanism of crystals involves complex factors such as the crystal surface state, temperature and concentration gradient, impurity concentration, and pH, it is necessary to understand crystallization mechanisms (nucleation and crystal growth). In-situ observation and measurement using microscopes and scattering instruments are essential for separating the dominant factor of the phenomenon. We handle a wide range of industrially important materials ranging from inorganic crystals to organic crystals, and elucidate the principles of crystallization and melting (dissolution) using in-situ observation methods. Based on our wisdom, we establish the optimal technique for synthesizing crystals in the most simple method possible.



Norsesite crystal BaMg  $(CO_3)_2$  grown from an aqueous solution. We expect that the developed crystallization technique can be utilized to purify contaminated water.

#### About Researcher



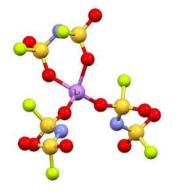
ASAKAWA Harutoshi, Dr. Eng.

Dr. Eng., 2012, Kyoto University

WEB >> https://researchmap.jp/kextusyou

## **Electrolyte Solution Chemistry for Novel Electrochemical Devices**

ur laboratory is exploring the thermodynamics and structure of electrolyte solutions and gel systems for electrochemical devices (e.g., Li and Mg batteries and capacitors). In the field of solution chemistry, we research solvation, intermolecular interaction, and the dynamics of solutes, especially metal ions in non-aqueous electrolyte solutions, ionic liquids and polymer gels at the molecular level. We focus on the following research subjects: (1) Solvation of metal ions in electrolyte solutions through the use of vibrational spectroscopy, X-ray/ neutron scattering, and computer simulations; (2) Development of high-toughness polymer gel electrolytes with low polymer concentration and their application to electrochemical devices and carbon dioxide separation membranes; (3) The structural and thermodynamic properties of room-temperature ionic liquids and their metal ion solutions. We are also interested in soft matter science such as solvation, conformation, and phase transition in polymer solutions, as well as self-organizing aggregation (micelleand reverse micelle formation) in solutions with non-scale inhomogeneity.



Solvation structure of a lithium ion in an ionic liquid-based electrolyte for lithium-ion batteries

#### About Researcher



FUJII Kenta, Ph.D.

Ph.D., 2006, Kyushu University

WEB in http://elechem.chem.yamaguchi-u.ac.jp/hp\_sol/solchem/lop.htm

# **High Performance Ceramics and Spectroscopy**

ur research group develops high performance ceramics used in the fields of energy and medicine. We approach their development from a structural point of view through such methods as x-ray diffraction, solid state NMR, and Raman spectroscopy. Current research topics include (1) hydrogen energy, (2) bioceramics, and (3) perovskite compounds.

For (1), we promote the use of **hydrogen** to reduce carbon dioxide discharge. Fossil fuels are presently a primary source of hydrogen, and carbon dioxide is emitted in the process of producing this hydrogen. As a fuel for the future, water should replace fossil fuels as a fuel completely free of carbon dioxide emissions. There are three main activities we pursue to achieve this purpose: (a) We study photocatalytic activities, with particular attention to crystal structures, to develop high performance photocatalysts. (b) We perform experiments that assess the viability of solar radiation to synthesize photocatalysts while producing zero carbon emissions. (c) We evaluate the heat resistance of **ultra high-temperature** ceramics for the development of hydrogen turbines that can reach maximum temperatures of over 2000°C, something not easily achieved by normal furnaces.

For (2), we investigate calcium phosphates like **apatite**, which are used in tissue engineering, with a focus on the relation between biocompatibility and crystal structures. This involves the use of simulated body fluids and NMR.

For (3), we study synthesis and engage in **Rietveld analysis** of perovskite compounds, including sodium bismuth titanate, which is an environmentally-friendly lead-free ferroelectric.



Xenon arc image furnace. A simulated solar furnace capable of attaining maximum temperatures of over 3000  $^\circ\!\!C$ 

## About Researcher



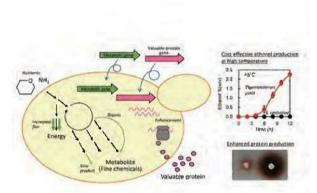
## FUJIMORI Hirotaka, D.Sc.

D.Sc., 1997, Tokyo Institute of Technology

WEB .>> http://www.cera.chem.yamaguchi-u.ac.jp/

# Genetic Engineering of Yeast Cells to Produce Valuable Substances

ells synthesize various kinds of substances from simple nutrients. In other words, cells can be compared to a living factory. Some of these substances can be used for industrial and medical purposes. For practical use, although it should be possible to efficiently produce these substances in large quantities, it is often difficult to produce sufficient quantities of these valuable substances. Genetic engineering seeks to design cells for practical biological substance production. I am currently interested in creating yeast cells to produce energy, fine chemicals and valuable proteins by combining genetic engineering and traditional techniques. Metabolic engineering and synthetic biology are approaches in order to produce energy and fine chemicals. Traditional breeding is also effective. Protein synthesis is specific and unique ability for the cells. It is natural function, and therefore theoretically seems easy. However, recombinant protein production is a big challenge in practice. Transcription, translation, quality control, intracellular traffic, and protein modifications are targets to enhance protein production. Efficient, convenient, simple and systematic methods for genetic manipulations are also being developed.



Metabolic engineering and recombinant protein production using yeasts for industrial and medical applications

## About Researcher



## HOSHIDA Hisashi, Ph.D.

Ph.D., 1998, Kyoto University

# Development of Green and Sustainable Science and Technology Using Organic Chemistry

vnthetic organic chemistry has unlimited potential. This potential includes creating unprecedented molecules that are expected to play a key role in the scientific and technological innovations modern society desires. This is the power of organic synthesis. It not only covers synthesis of novel molecules, but also presents innovative solutions and concepts regarding environmental problems. The wide range of applications of organic synthesis provides lateral approaches to green and sustainable technology, in addition to the invention of novel molecules. Our research achievements in synthetic organic chemistry include novel syntheses of bioactive molecules, such as Tamiflu. We also have proposed new earth-conscious methodologies for the chemical conversion of plastics and biomasses using ionic liquids and supercritical fluids, which will make an important contribution toward global sustainable development. In the course of our research, we have collaborated with a number of scientists around the world, and have established good international relationships in the communities of various research fields. We are always working hard to advance our research in organic chemistry to find and create innovative molecules and chemical methodologies.



We have developed 2-sulfanylhydroquinone dimer, a new fluorescent dye being turned on and off by chemical reaction.


# About Researcher KAMIMURA Akio, Ph.D. Ph.D., 1987, Kyoto University

WEB ... http://perkin.chem.yamaguchi-u.ac.jp/

## New Methodology Based on Radical Chemistry

ur research interest is in discovering **new methodologies** based on **radical chemistry**. Radical reactions are one of the most useful tools in organic synthesis, particularly for the formation of carbon-carbon bonds in intra- and intermolecular processes. Radical reactions do not require harsh conditions, and are thus well-suited to the synthesis of complex molecules such as materials and drugs. Research now underway in our group is focused on unique radical reactions, namely the following five topics:

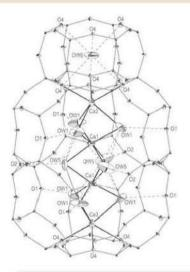
- 1) Construction of earbon-carbon bonds via cascade reactions
- Cleavage of carbon-carbon bonds and reconstruction of carboncarbon bonds
- 3) Synthesis of organoboron compounds
- 4) Utilization of carbon dioxide for organic synthesis
- 5) Photo-induced electron transfer reactions
- We are also interested in the development of green synthetic reactions without using ordinary organic solvents.



# **Crystal Chemistry of Functional Inorganic Materials**

ur research interest is in **crystallography and crystal chemistry** of **functional inorganic materials** such as garnet-, perovskite-, spinel-type compounds and microporous materials (e.g., zeolites). The macroscopic properties of these materials are closely related to their microscopic structural properties, including the atomic arrangements and atomic thermal vibrations. From this viewpoint, we aim to elucidate the relationship between physical properties and crystal structures of these compounds using **precise structure analysis** based on a **single crystal X-ray diffraction** technique.

As an example, a portion of the crystal structure of chabazite, a natural zeolite with strong potential for use as a heat absorbant, is shown in the figure. We determined the crystallographic configurations of water molecules and exchangeable cations in the structural cavities, which had been unclear. On the basis of this result, we examined hydrogen bonding and other such interactions between water molecules and their adjacent atoms, and elucidated the relationship between the interatomic interactions and the heatexchange capability of chabazite.



Crystallographic configurations of water molecules (OW) and exchangeable cations (Ca)

## About Researcher

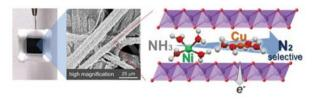


NAKATSUKA Akihiko, Ph.D.

Ph.D., 1997, Osaka University

# Green Synthesis of Metal Oxides and Composite Oxides and Their Energy and Environmental Applications

he key to achieving carbon neutrality is the increased use of renewable energy and CO<sub>2</sub>-free energy carriers. The essence of the conversion technology between renewable energy and electric energy, which is necessary for the large-scale introduction of renewable energy, is electrochemical reactions, in which catalysts play the leading role. We have conducted research on green synthesis of inexpensive transition metal oxides from aqueous solutions at room temperature and atmospheric pressure and their application as energy storage materials (aqueous secondary batteries, supercapacitors), development of highly active catalysts for water electrolysis, seawater electrolysis and ammonia splitting for hydrogen production, and selective recovery of rare resources and pollutants. For example, a thin film consisting of manganese dioxide intercalated with copper and nickel ions decomposed ammonia into hydrogen and nitrogen with high selectivity and high atomic efficiency.



Ammonia decomposition catalyst electrodeposited on carbon fiber

#### About Researcher



NAKAYAMA Masaharu, Ph.D

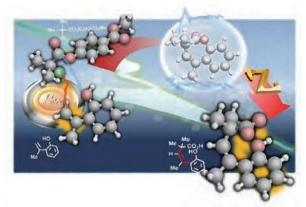
Ph.D., 1998, Yamaguchi University

WEB >> http://web.cc.yamaguchi-u.ac.jp/~nkymm/web/en/index.html

# The Development of Efficient Transition Metal-Catalyzed Olefin Transformations

he discovery of new organic reactions is one of the most important areas of research in the formation of carboncarbon and carbon-heteroatom bonds. New organic reactions enable the efficient synthesis of complex molecules, including useful bio-active compounds and materials. The discovery of such ideal reactions would shorten the synthetic protocols, reduce the costs of useful molecule syntheses, and realize an environmentally benign process. To accomplish the above, we have focused on the following research: 1) designing **new transition metal complexes** for a catalyst; 2) designing a **new catalytic reaction** for an efficient molecule transformation; and 3) synthesizing useful molecules using our reactions.

Our current interest is focused on the development of **new transformations of olefins** in the presence of a copper catalyst, including tertiary-alkylations and Z-olefinations, as well as the accurate synthesis of cyclic compounds. A key to success here is controlling "reactive intermediates" using designed catalysts.



We recently published this reaction image in an international journal. It depicts a Z-alkylation reaction, in which a copper catalyst (Cu) connects two different molecules in the Z-direction through the controlled reactive intermediate, shown in the bubble.

## About Researcher



## NISHIKATA Takashi, Ph.D.


Ph.D., 2005, Hokkaido University

# Synthesis and Development of Advanced Organic Materials

ur research interests lie in **advanced organic materials** and related fields including liquid crystalline materials and organogels with a low molecular weight compound. They are used in electrochemical devices such as display devices, batteries, and capacitors. Research now underway in my laboratory is focused on the following five fields:

- 1) Synthesis of **low molecular weight organic gelators** and their application;
- 2) Synthesis of liquid crystal materials and their application;
- 3) Development of organogel electrolytes with high ionic conductivity;
- 4) Application of ionic liquid gels in electrochemical and environmental materials;
- 5) Investigation of molecular arrangements of liquid crystal materials using a polarized microscope, differential scanning calorimetry, and a small-angle X ray diffraction;

We have also researched the development of organogel electrolytes with high ionic conductivity using a new approach: adding a small amount of aprotic organic gelators to organic electrolytes.



The appearance of an organogel composed of a novel low molecular mass organic gelator and an SEM image of its xerogel

## About Researcher



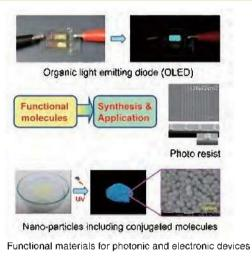
## OKAMOTO Hiroaki, Ph.D.

Ph.D., 1995, Kyushu University

# **Materials for Organic Optical and Electronic Devices**

**O** ur group focuses on a variety of research projects in organic chemistry, organic semiconductors, **organic electronic devices, nano materials** and photoresist resins. We are interested in the development of materials for organic optical and electronic devices such as organic light emitting diodes (OLED), organic photovoltaic (OPV) cells, photoluminescent materials and nanoparticles. In order to realize such materials and devices, a set of basic technologies must be established:

(1) Create **conjugated molecules** with the desired molecular structure for organic electronic devices, (2) Develop organic electronic devices using the conjugated molecules with the desired optical and electronic properties, (3) Establish the fundamentals and applications of electrochromic devices using organic conjugated molecules, and (4) Synthesize nanoparticles, which includes conjugated molecules and their application. In addition, we are collaborating with a number of corporate partners in the research and development of new electronic devices and nanotechnologies.



## About Researcher




ONIMURA Kenjiro, Ph.D.

Ph.D., 1993, Kyushu University

# Heterogeneous Catalysis, Surface Chemistry to Application

ur research subject is the fundamental knowledge and application of heterogeneous catalysis. Regarding fundamental knowledge, the characterization of surface state and surface chemistry over solid catalysts is performed by applying spectroscopic techniques. Research into the development of solid catalysts and related materials is also carried out. This includes the development of solid catalysts for selective reactions, efficient photocatalysts for overall H<sub>2</sub>O splitting, and hydrogen absorption materials for hydrogen storage by utilizing the conceptions of catalyst preparation. Recent research targets are as follows: (1) Preparation and characterization of supported binary metal catalysts by electron microscopy and infrared spectroscopy, (2) Elucidation of reaction over the surfaces of oxide catalysts by infrared spectroscopy, (3) Development of new catalyst systems for selective reduction of carboxylic acids to aldehydes, selective hydrogenolysis of esters to aldehydes and alcohol, and selective dehydrogenation of alcohol to aldehydes or ketons, (4) Development of efficient photocatalysts and photocatalytic systems for artificial photosynthesis, including overall H<sub>2</sub>O splitting, (5) Development of hydrogen absorption materials by utilizing mechanical alloying.



Our research subjects (heterogeneous catalysis and related fields)

## About Researcher

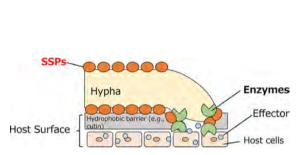


SAKATA Yoshihisa, D.Sc.

D.Sc., 1990, Tokyo Institute of Technology

# Analysis of Molecular Mechanisms of SSPs-Nutrient Substrate Degradation Enzyme Interactions in Filamentous Fungi

ilamentous fungi are thought to exist in more than 1.5 million species on Earth, and play an important role as degraders in the natural material cycle. Filamentous fungi secrete a large variety of substrate degrading enzymes to obtain nutrients from their hosts, and at the same time, they also secrete a large number of small secreted proteins (SSPs). It has been shown that hydrophobin interacts with enzymes that degrade barriers on the host surface and promote barrier degradation. We expect that such interactions may exist between other SSPs and enzymes, and will search for and analyze new SSPs and enzymes. We hope that this research will not only provide new insights into the molecular mechanisms of protein-protein interactions, but also lead to technological innovations in the control of plant infections with filamentous fungi and the efficient degradation of solid biomass by the combination of secreted filamentous fungal enzymes and SSPs.



When filamentous fungi infect and invade a host, SSPs interact with enzymes to efficiently degrade the host surface barrier.

## About Researcher



## TERAUCHI Yuki, Dr.Agr.

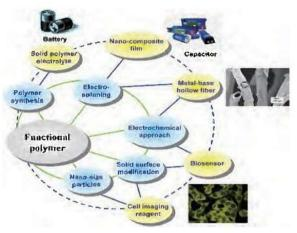
Dr.Agr., 2020, Tohoku University

WEB >> https://researchmap.jp/Yuki\_research\_B0AB

# Intersection of Polymer Chemistry and Electrochemistry

ur research interest is in **functional polymer chemistry** and related fields where a polymeric material is used in electrochemical devices such as batteries, capacitors, and medical or biochemical devices. Research now underway in our laboratory is focused on the following five fields:

1) Development of polymer electrolytes with high ionic conductivity; 2) application of nano or micrometer electrospun fibers in electrochemical and biomedical devices; 3) preparation of organic-inorganic (especially hydroxyapatite) composites and their application; 4) preparation of melt-electrospun sulfur fibers and their application; and 5) application of enzyme-modified electrodes for biosensors. We have researched the development of **polymer electrolytes** with high ionic conductivity using two approaches: adding functional conducting enhancers to polymer electrolyte matrixes and introducing new matrixes based on poly (oxetane) with a low glass temperature. We are also interested in an **electrospinning technique** for the preparation of nano or micrometer fibers using simple equipment.



Our research concept and related devices

## About Researcher



TSUTSUMI Hiromori, Ph.D.

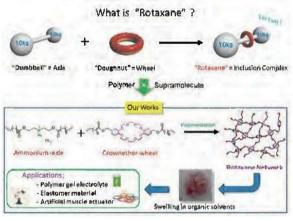
Ph.D., 1988, Osaka University

WEB >> http://ds0n.cc.yamaguchi-u.ac.jp/~tsutsulb/index\_Eng.html

# A Unique Inclusion Polymer — Collaboration Between Polymer Chemistry and Supramolecular Chemistry

e research the synthesis of and applications for functional inclusion materials. An "**inclusion complex**" consists of two key components: macrocyclic (wheel) and linear (axle) moleculars. The wheel has a specific environment, and selectively incorporates various axle molecules in a cavity through "guest-host interaction" such as hydrophobic interaction, charge transfer interaction, and hydrogen bonding.

However, inclusion complexes consisting of two components exhibit instability with respect to pH, pressure, temperature, and solvent quality. These external stimuli force the complex into disassociation. Inclusion complexes are stabilized by attaching bulky molecules called stoppers. The resulting structure, known as "rotaxane", has a unique shape wherein a "dumbbell" axle penetrates into a "doughnut" ring. Recently, "**three-dimensional rotaxane network polymer**" was successfully developed through the polymerization of an inclusion complex consisting of secondary ammonium salt and a crown ether compound. The rotaxane network has a strong affinity to organic solvents and is highly flexible as a result of the characteristic movement of crosslinking points (the Ring-moving Effect). The material shows promise in applications for polymer gel electrolytes, elastomers, and artificial muscle actuators.



Our research

## About Researcher

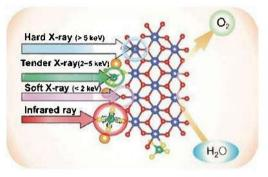


YAMABUKI Kazuhiro, Ph.D.

Ph.D., 2008, Yamaguchi University

# **Operando Observation for Water Splitting Catalysis**

ecently, hydrogen production by electrochemical water splitting has been receiving a lot of attention with regard to achieving a sustainable society. For commercial applications. improving overall water splitting efficiency has been required for the development of highly active oxygen evolution electrocatalysts. However, we have not yet obtained enough detailed information about the oxygen evolution reaction. In this situation, we have developed a number of operando observation techniques for X-ray absorption spectroscopy (XAS) and infrared absorption spectroscopy using attenuated total reflection mode (ATR-IR) to observe the oxygen evolution electrocatalysts. For example, hard X-ray XAS can observe the electronic states and local structures of metal species in the catalysts. On the other hand, tender and soft X-ray XAS and ATR-IR can reveal the chemical states of light elements in the catalysts. Therefore, we are focusing on the investigation of the reaction mechanism for water splitting catalysis using various kinds of operando XAS and ATR-IR spectroscopy, and are planning to develop highly efficient water splitting electrocatalysts on the basis of the knowledge we have obtained from these operando spectroscopic techniques.



Schematic model of operando observation for water splitting catalysis using X-ray and infrared spectroscopy

#### About Researcher

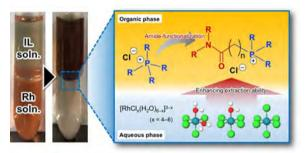


YOSHIDA Masaaki, Ph. D.

Ph. D., 2010, The University of Tokyo

# Development of Novel Ion Exchange Materials for Application to Critical Element Recovery

he demand for critical elements in advanced industries is growing every year. Technologies used to efficiently separate and recover critical elements from natural ores and urban mines are becoming increasingly important. Our research on the separation and recovery of critical elements is based on inorganic chemistry, electrochemistry and chemical engineering. We are developing novel molecules and ion-exchange materials with high affinity and selectivity for precious and rare earth elements. The development of new separation methods with efficiency for target elements and their application to the recovery of elements from ores, which have not been treated from an economic standpoint, will lead to the effective utilization of limited resources. In addition, the development of a novel separation method that can recover critical elements contained in secondary raw materials such as waste electronic equipment will contribute to the creation of a truly sustainable society.



Novel amide-functionalized phosphonium-based ligands can efficiently extract precious metal ions from hydrochloric acid solutions.

#### About Researcher

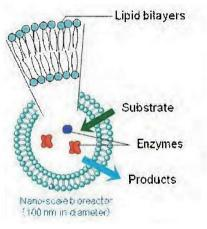


YOSHIDA Wataru, Dr. Eng.

Dr.Eng., 2020, Kyushu University

# **Enzymatic Reactions in Liposomes and Bioreactors**

iocatalysts are applicable to developing biomedical sensors, В diagnostic tools and environmentally benign processes. In living cells, a number of chemical reactions are controlled through the interactions with biomembranes. One of our research interests involves the fabrication of cell-mimicking reaction systems using phospholipid vesicles (liposomes). Liposomes offer ultrafine aqueous droplets where biomolecules including enzymes can be stably solubilized or compartmentalized. The enzyme-containing liposomes are useful for kinetically controlling enzymatic reactions on the basis of the mass transfer characteristics of lipid bilayers and for stabilizing the conformation and biological activity of enzymes. We are also interested in the emerging functions of biocatalysts induced by hydrodynamic properties such as liquid shear stress. In this regard, we examine the shear-triggered structural changes in liposomes and the catalytic performance of liposomal enzymes suspended in gas-liquid contacting reactors such as bubble columns. Our approach should prove useful for controlling enzymatic reactions for various biochemical and biomedical applications at multiple scales.



Liposome-based nano-scale bioreactors for controlled enzymatic reactions

#### About Researcher

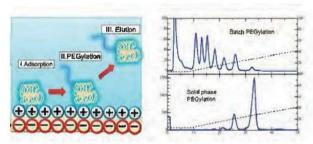


YOSHIMOTO Makoto, Ph.D.

Ph.D., 1999, Osaka University

# **Chromatographic Purification of Biomolecules**

ur group has developed a chromatographic separation process for biopharmaceuticals such as antibodies and polymerfunctionalized proteins, DNA, and virus-like particles. Our efforts are now mainly devoted to the following two topics: 1) PEGylated protein isoform separation processes Protein PEGylation is a promising technique in the development of generic protein drugs. However, the PEGylation reaction is difficult to control due to consecutive competitive reactions with activated PEG, as well as native and PEGylated proteins. PEGylation produces positional isoforms and isomers which have different PEG chain numbers. We analyze the retention behavior of these isoforms based on the stoichiometric displacement model and strive to acquire a mechanistic understanding of the interaction between PEGylated protein and chromatography resin. 2) Solid phase PEGylation on chromatographic media Both PEGylation reaction and separation are simultaneously performed on the chromatography column, where protein distribution on solid surfaces is controlled via electrostatic interaction. Therefore, in solid phase PEGylation, isoform formation is controllable on the basis of ligand type and size, as well as the pore diameter of the particles used in the stationary phase.



PEGylation and separation in ion exchange chromatography

#### About Researcher



YOSHIMOTO Noriko, Ph.D.

Ph.D., 2006, Osaka University